Where to Go and What to Do in Yosemite National Park

Vol. 3 Issue 2



America

Yosemite Today

February 4 -March 3, 2003

Yosemite **National Park**

Important Phone Numbers Emergency 911 (from hotel room 9-911) Road and Weather/General Park Information 209/372-0200 Campground Reservations 800/436-7275 Lodging Reservations 559/252-4848 Ski Conditions 209/372-1000

Shuttle Bus Route

Shuttle Bus Only

Shuttle Bus Stop

Roadway

Trailhead **Hiking Trail**

Bike Path

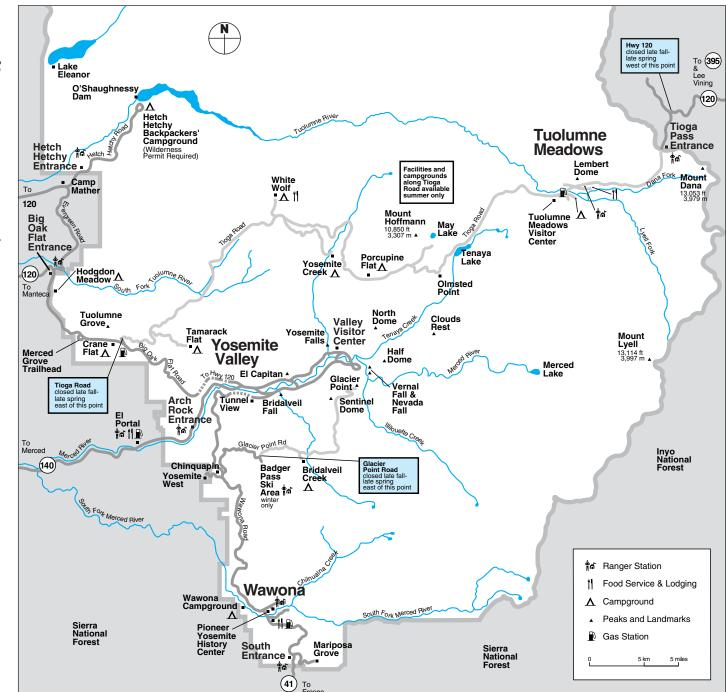
Campground

8

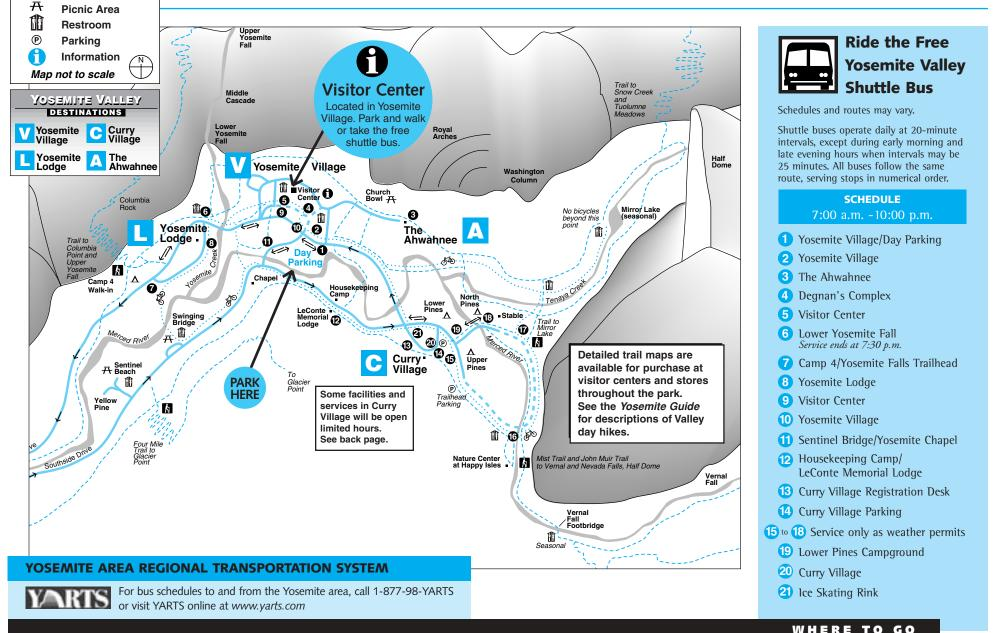
Ŕ

0

Δ




Yosemite Valley Shuttle Bus Map



WHERE TO GO

Scheduled Events

Programs printed in color		S U N D A Y	MONDAY	T U E S D A Y	WEDI
are especially for children and their families. YA = Yosemite Association YCS = Yosemite Concession Services NPS = National Park Service AAG = The Ansel Adams Gallery \$ = Program offered for a fee	Yosemite Valley	11:00am WEE WILD ONES 45 min. Stories and surprises geared for children 6 and under The Ahwahnee Great Lounge fireplace (YCS) & 1:30pm Ranger Walk—Merced Meanders 1½ hrs. Sentinel Bridge parking area shuttle stop #11 7:30pm FIRESIDE STORYTELLING 1 hr. The Ahwahnee Great Lounge fireplace (NPS) & Yosemite Theater—John Muir: Stories in Ice and Snow (February 16 only) 1 hr. Yosemite Lodge Cliff Room Tickets at door or Lodge tour desk (YCS) \$ & Film—Ansel Adams, Photographer 1 hr. Yosemite Lodge, check local postings for venue (AAG) &	8:30am Camera Walk (except March 3) 2 hrs. Sign/meet up at The Ahwahnee front desk (YCS) 1:30pm Ranger Walk—Yosemite's Legacy 1½ hrs. Front of Valley Visitor Center 7:30pm Evening Program 1 hr. Yosemite Lodge, check local postings for venue (NPS) & FIRESIDE STORYTELLING 1 hr. The Ahwahnee Great Lounge fireplace (YCS) &	 1:30pm Ranger Walk—Yosemite in Winter 1½ hrs. Sentinel Bridge parking area shuttle stop #11 7:30pm Evening Program 1 hr. Yosemite Lodge, check local postings for venue (NPS) & 	 11:00am WEE WII 45 min. St for childre The Ahwal (YCS) & 1:30pm Ranger V 1½ hrs. Fro to (February 1 6:00pm Learn abou projects. C for locatio 7:30pm Evening I 1 hr. Yoser for venue
and facilities accessible for visitors in wheelchairs, with assistance.	Badger Pass	 10:30am Ranger Snowshoe Walk— Explore the Forest in Winter 2 hr. Badger Pass A-frame Wear warm clothing and boots for this moderate/strenuous walk. Snowshoes provided, although not recommended for children under 10 yrs. \$ 1:30pm Ranger Snowshoe Walk— Explore the Forest in Winter (February 16 only) See description above 6:30pm Full Moon Snowshoe Walk (February 16 only) 2 hrs. No experience required Sign up in advance at Yosemite Lodge tour desk. Badger Pass Lodge (YCS) \$ NOTE: Snowshoe walks will be canceled if the Badger Pass Road closes, or if weather conditions are too severe. 	 10:30am Ranger Snowshoe Walk— Explore the Forest in Winter 2 hr. Badger Pass A-frame Wear warm clothing and boots for this moderate/strenuous walk. Snowshoes provided, although not recommended for children under 10 yrs. \$ 1:30pm Ranger Snowshoe Walk— Explore the Forest in Winter (February 17 only) See description above NOTE: Snowshoe walks will be canceled if the Badger Pass Road closes, or if weather conditions are too severe. 	10:30am Ranger Snowshoe Walk— Explore the Forest in Winter 2 hr. Badger Pass A-frame Wear warm clothing and boots for this moderate/strenuous walk. Snowshoes provided, although not recommended for children under 10 yrs. \$ NOTE: Snowshoe walks will be canceled if the Badger Pass Road closes, or if weather conditions are too severe.	 10:30am Ranger S Explore 1 2 hr. Badg Wear warr moderate/, provided, a children u 6:30pm Full Moo (February 2 hrs. No Sign up in tour desk. NOTE: Sno the Badger conditions.



Yosemite Valley

Valley Visitor Center

Open 9:00 a.m. to 5:00 p.m. Located in Yosemite Village just west of the main post office (shuttle stops #5 and #9). Information, maps, books, exhibits, a multilingual One Day in Yosemite program, and self-registration for wilderness permits. 🗄 🚟 ттү

NEW FILM Spirit of Yosemite

This inspiring state-of-the-art visitor orientation film provides a stunning overview of Yosemite's splendor. It is shown every 30 minutes from 9:30 a.m. to 4:30 p.m. in the Visitor Center's newly remodeled West Auditorium Theater. Closed captioning available. 🕹 🗲

Yosemite Museum

The Ansel Adams Gallery

Open 9:00 a.m. to 5:00 p.m. Located in Yosemite Village next to the Valley Visitor Center. The Gallery offers work of Ansel Adams, contemporary photographers, and other fine artists. In addition, handcrafts, books, gifts, photography supplies, and camera/tripod rentals are available. For more information, call the Gallery at 209/372-4413 or visit their web site at www.anseladams.com. &

Through February 12

Frozen Moments, the inspirational color work of acclaimed local photographer, Keith Walklet. His color photography portrays the intimate details of Yosemite Valley and the drama of the Sierra Nevada high country.

February 13 - March 4

A group show by exceptional black and white photographers, Kerik Kouklis, platinum prints; Jeff Conley, silver gelatin prints; and Vaughn Hutchins, carbon prints. This show highlights the diversity of printing techniques used to visually communicate the individual expression of these artists' images.

Upper Yosemite Fall and ice cone NPS Photo

Yosemite Today

Published by the National Park Service, in cooperation with Yosemite Concession Services, Corp.

Editor **Kristin Ramsev** Design / Production Skip Gaynard Designs Printing Casey Printing, Inc.

We're Interested . . .

We are always looking for ways to improve our visitor publications. You can help by sending your comments via email to Kristina_Rylands@nps.gov or fax to 209/379-1294.

Located in Yosemite Village next to the Valley Visitor Center. 🕭

FEATURES Indian Cultural Exhibit

Open 9:00 a.m. to noon and 1:00 p.m. to 4:30 p.m. Displays interpret the cultural history of Yosemite's native Miwok and Paiute people from 1850 to the present. Demonstrations of traditional skills are presented. No food or drink permitted.

The Indian Village of Ahwahnee

Located behind the Yosemite Museum and open during daylight hours. There is sometimes the opportunity to join Indian Cultural Program staff for demonstrations or programs about Ahwahneechee skills and culture. 🕹

Yosemite Cemetery

This historic cemetery is located across the street and just west of the Yosemite Museum. People buried here include American Indians and others who played an important role in the development of what is now Yosemite National Park. A Guide to the Yosemite Cemetery is available at the Valley Visitor Center.

Winter Celebration Fomily Join park staff for an afternoon of crafts, walks, and winter fun!

> FEBRUARY 15 1:00 - 4:00 p.m. Curry Village Guest Lounge Drop in or stay for the entire time!

YOSEMITE **OUTDOOR ADVENTURES Yosemite Association Special Program Snowshoe Explorations with a Natural** FEBRUARY 15 AND MARCH 1 - 8 HOURS

Winter Photography in Yosemite MARCH 2-5 - Multi-day program in Yosemite Va

February 4 - March 3, 2003

ESDAY	THURSDAY	FRIDAY	SATURDAY
DONES tries and surprises geared 6 and under thee Great Lounge fireplace alk—Granite & ICE th of Valley Visitor Center House 5 only) Yosemite's latest improvement eck Valley Visitors Center rogram ite Lodge, check local postings NPS) &	 9:00am Photography Walk 2 hrs. Limited space. Sign up in advance Meet on The Ansel Adams Gallery porch weather permitting (AAG) 1:30pm Ranger Walk—Yosemite's First People 1½ hrs. Back of Valley Visitor's Center 2:00pm CHILDREN'S STORY TIME 45 min. Stories tailored for children 7 and under Degnan's Loft, Yosemite Village shuttle stop #4 (YCS) 7:30pm Evening Program 1 hr. Yosemite Lodge, check local postings for venue (NPS) &. 	1:30pm Fireside Chat with a Ranger 1 hr. The Ahwahnee Great Lounge fireplace (NPS) & 7:30pm Evening Program 1 hr. Yosemite Lodge, check local postings for venue (NPS) &	 8:15am Snowshoe Explorations with a Naturalist (February 15 and March 1 only) 8 hrs. See details below (YA) \$ 9:00am Photography Walk 2 hrs. Limited space. Sign up in advance Meet on The Ansel Adams Gallery porch weather permitting (AAG) 11:00am WEE WILD ONES (except February 15) 45 min. Stories and surprises geared for children 6 and under. The Ahwahnee Great Lounge fireplace (YCS) & 1:00pm FAMILY WINTER CELEBRATION (February 15 only) 3 hrs. See details below 1:30pm Ranger Walk—Trees 1½ hrs. The Ahwahnee, shuttle stop #3 3:00pm Fine Print Viewing 1 hr. Very limited space. Sign up in advance The Ansel Adams Gallery (AAG) 4:00pm CHILDREN'S STORY TIME 30 min. Nature stories geared for kids 7 and under. Children must be accompanied by adult. Degnan's Loft, Yosemite Village shuttle stop #4 (AAG) 7:30pm Evening Program 1 hr. Yosemite Lodge, check local postings for venue (NPS) & Yosemite Theater—John Muir: Stories in Ice and Snow (February 15 only) 1 hr. Yosemite Lodge Cliff Room Tickets at door or Lodge tour desk \$ (YCS) &
owshoe Walk— be Forest in Winter r Pass A-frame clothing and boots for this renuous walk. Snowshoes though not recommended for der 10 yrs. \$ A Snowshoe Walk 2 only) operience required advance at Yosemite Lodge badger Pass Lodge (YCS) \$ shoe walks will be canceled if Pass Road closes, or if weather re too severe.	 10:30am Ranger Snowshoe Walk— Explore the Forest in Winter 2 hr. Badger Pass A-frame Wear warm clothing and boots for this moderate/strenuous walk. Snowshoes provided, although not recommended for children under 10 yrs. \$ 6:30pm Full Moon Snowshoe Walk (February 13 only) 2 hrs. No experience required Sign up in advance at Yosemite Lodge tour desk. Badger Pass Lodge (YCS) \$ <i>NOTE: Snowshoe walks will be canceled if the Badger Pass Road closes, or if weather conditions are too severe.</i> 	 10:30am Ranger Snowshoe Walk— Explore the Forest in Winter 2 hr. Badger Pass A-frame Wear warm clothing and boots for this moderate/strenuous walk. Snowshoes provided, although not recommended for children under 10 yrs. \$ 6:30pm Full Moon Snowshoe Walk (February 14 only) 2 hrs. No experience required Sign up in advance at Yosemite Lodge tour desk. Badger Pass Lodge (YCS) \$ NOTE: Snowshoe walks will be canceled if the Badger Pass Road closes, or if weather conditions are too severe. 	 10:30am Ranger Snowshoe Walk— Explore the Forest in Winter 2 hr. Badger Pass A-frame Wear warm clothing and boots for this moderate/strenuous walk. Snowshoes provided, although not recommended for children under 10 yrs. \$ 1:30pm Ranger Snowshoe Walk— Explore the Forest in Winter See description above 7:30pm Full Moon Snowshoe Walk (February 15 only) 2 hrs. No experience required Sign up in advance at Yosemite Lodge tour desk. Badger Pass Lodge (YCS) \$ NOTE: Snowshoe walks will be canceled if the Badger Pass Road closes, or if weather conditions are too severe.

Wawona

Pioneer Yosemite History Center

A visit to the Pioneer Yosemite History Center will explain how Yosemite was the inspiration for national parks across America and throughout the world. The Center is always open, and interpretive signs and brochures are available. \pounds

Badger Pass

Badger Pass, California's oldest operating ski area, is the center of Yosemite ski and snowboarding activity during the winter. It is located at 7,200 feet in elevation and is a 1-hour drive from Yosemite Valley on the Glacier Point Road. There are 10 runs, 3 ski lifts, downhill and cross-country ski schools, ski rentals, and a day lodge. Cross-country skiers will find groomed and ungroomed trails that originate at Badger Pass; tracks are groomed on the Glacier Point Road all the way to Glacier Point. Wilderness permits available at the Badger Pass A-frame. Call 209/372-1000 for ski conditions.



Badger Pass Bus

Ride the free bus to Badger Pass Ski Area (bus begins running when ski area opens for the season). Road and weather conditions permitting, the bus leaves daily from Curry Village at 7:30 a.m. and 10:00 a.m.; Yosemite Village at 7:40 a.m. and 10:10 a.m.; The Ahwahnee at 7:45 a.m. and 10:15 a.m.; and Yosemite Lodge at 8:00 a.m. and 10:30 a.m. The bus arrives at Badger Pass at 9:00 a.m. and 11:30 a.m. Return buses leave Badger Pass at 2:00 p.m. and 4:45 p.m. Several buses operate on busy days. Allow at least one hour for a one-way trip. Additional information is available at hotel front desks.

Full Moon Snowshoe Walks February 12 - 16

Join an interpreter for a 2-3 mile walk in a moonlit winter wonderland. Watch the moon rise over majestic firs at Badger Pass. No experience necessary; however, this program is not recommended for children under 10 as it is moderately strenuous. Visit a tour desk in Yosemite Valley or call 209/372-1240 or 559/252-4848 for required advance reservations.

Sequoia Groves in Winter

Mariposa Grove of Giant Sequoias NPS Photo

Mariposa Grove

The Mariposa Grove of Giant Sequoias, located at the southern-most end of Yosemite, is the largest stand of giant sequoias in the park (about 500 trees). Allow 1^{1/4} hours driving time from Yosemite Valley. Cars are prohibited beyond the parking area; however, many giant sequoias can be seen from there. From the parking area, all trails in the Mariposa Grove of Giant Sequoias are uphill. The trailhead is located at the far end of the parking area. Interpretive signs between the trailhead and the Grizzly Giant provide a self-guiding tour. Written translations of these signs are available at the trailhead (German, French, Spanish, Japanese).

In winter, the access road to the Grove is closed due to snow. Once the access road is closed, add an extra hour or two for the 2mile walk from the South Entrance of the park to the Grove.

Merced Grove

Yosemite's quietest stand of sequoias is the Merced Grove, accessible only on foot. It's a 2-mile hike or ski into the grove from the Big Oak Flat Road (Highway 120 West). Located 3.5 miles north of Crane Flat or 4.5 miles south of the Big Oak Flat Entrance Station, the trailhead is marked by a post labeled B-10 and a road sign. Allow about 3 hours for the 4-mile round-trip hike or ski to this small group of sequoias (about 20 trees).

Tuolumne Grove

The Tuolumne Grove of Giant Sequoias is near Crane Flat at the intersection of the Big Oak Flat Road and the Tioga Road. The former route of the old Big Oak Flat Road leads downhill from Crane Flat into the Tuolumne Grove, a cluster of about 25 sequoias. Now closed to cars, this 2-mile round-trip walk or ski is relatively easy, depending on conditions; however, it is moderately strenuous on the uphill return.

ley

S

ist

Park Facilities and Services

MTA

Yosemite Village South of Village Store (Bank of America) Inside Village Store

Yosemite Lodge Inside main registration area

Curry Village

Inside gift/grocery store Wawona

Inside Wawona Store

El Portal On Highway 140 at the Yosemite View Lodge and the El Portal Market

Babysitting

Limited babysitting is available for registered guests at Yosemite Lodge and The Ahwahnee. Call front desk or concierge for additional information.

Food & Beverage Service

These hours of operation are approximate. Current hours of operation are posted at each front desk or facility.

YOSEMITE VILLAGE

Degnan's Delicatessen 7:00 a.m. to 5:00 p.m.

YOSEMITE LODGE

Food Court 6:30 a.m. to 8:00 p.m. Lite fare served all day

Breakfast - 6:30 a.m. to 10:30 a.m. Lunch - 11:30 a.m. to 2:00 p.m. Light Lunch - 2:00 p.m. to 5:00 p.m. Dinner - 4:30 p.m. to 8:00 p.m.

Mountain Room Bar & Lounge Weekdays: 4:00 p.m. to 10:00 p.m. Weekends: Noon to 10:00 p.m.

Mountain Room Restaurant

Friday - Saturday: 5:30 p.m. to 9:00 p.m. Sunday - Thursday: 5:30 p.m. to 8:30 p.m.

CURRY VILLAGE Buffet

Breakfast - 7:00 a.m. to 10:00 a.m., weekends Dinner - 5:30 p.m. to 8:00 p.m., weekends

Pizza Patio

Friday: 5:00 p.m. to 9:00 p.m. Saturday - Sunday: noon to 9:00 p.m.

Coffee Corner

Saturday - Monday: 7:00 a.m. to 10:00 a.m.

THE AHWAHNEE

Dining Room Breakfast -7:00 a.m. to 10:30 a.m., Mon. - Sat Sunday Brunch - 7:00 a.m. to 3:00 p.m. Lunch - 11:30 a.m. to 3:00 p.m., Mon. - Sat Dinner - 5:30 p.m. to 9:00 p.m. Reservations and appropriate attire are respectfully requested. 209/372-1489

The Ahwahnee Bar 10:30 a.m. to 11:00 p.m.

WAWONA HOTEL

Dining Room Breakfast - 7:30 a.m. to 10:00 a.m., weekends Lunch - 11:30 a.m. to 1:30 p.m., Saturday Dinner - 5:30 p.m. to 9:00 p.m., Fri - Sat. All meals served weekdays and weekends February 15-24 209/375-1425

Gas Stations

Crane Flat

9:00 a.m. to 5:00 p.m. Diesel available. Pay at the pump 24 hours with credit or debit card.

Wawona

9:00 a.m. to 6:00 p.m. Diesel available. Pay at the pump 24 hours with credit or debit card.

Gifts, Books, & Apparel

YOSEMITE VILLAGE

The Ansel Adams Gallery 9:00 a.m. to 5:00 p.m.

Yosemite Bookstore 9:00 a.m. to 5:00 p.m. Inside Valley Visitor Center

Village Store 8:00 a.m. to 8:00 p.m. **Habitat Yosemite** Friday - Sunday: 10:00 a.m. to 5:00 p.m.

Sport Shop 10:00 a.m. to 5:00 p.m.

YOSEMITE LODGE

Gift/Grocery 8:00 a.m. to 8:00 p.m. Nature Shop 11:00 a.m. to 6:00 p.m. THE AHWAHNEE

Gift Shop 9:00 a.m. to 9:00 p.m. Sweet Shop 8:00 a.m. to 9:00 p.m.

CURRY VILLAGE Mountain Shop 9:00 a.m. to 5:00 p.m. Gift/Grocery 8:00 a.m. to 8:00 p.m.

WAWONA **Pioneer Gift Shop/Grocery** 8:00 a.m. to 6:00 p.m.

Groceries

Yosemite Lodge Gift/Grocery 8:00 a.m. to 8:00 p.m.

Village Store 8:00 a.m. to 8:00 p.m.

Degnan's Delicatessen 7:00 a.m. to 5:00 p.m. **Curry Village Gift/Grocery** 8:00 a.m. to 8:00 p.m.

Wawona Grocery Store 8:00 a.m. to 6:00 p.m. Crane Flat 9:00 a.m. to 5:00 p.m.

El Portal Market 9:00 a.m. to 7:00 p.m.

Showers & Laundromat

SHOWERS Curry Village 24 hours LAUNDROMAT Housekeeping Camp 8:00 a.m. to 10:00 p.m.

Recycling

Village Store Recycling Center Noon to 4:00 p.m. Tuesday, Thursday, and Saturday only. Bottles and cans may also be returned to place of purchase or park gas stations

Post Offices

Main Post Office - Yosemite Village Monday - Friday: 8:30 a.m. to 5:00 p.m. Saturday: 10:00 a.m. to Noon

General Park Information

Emergency 911

Fire - Police - Medical Emergency: Dial 911, 24 hours a day (from hotel room 9-911)

Information

Road and Weather General Park Information 209/372-0200 www.nps.gov/yose

Campground Reservations 800/436-7275 reservations.nps.gov

Medical

Yosemite Medical Clinic Emergency care: 24 hours daily

Drop-in and Urgent Care Daily 8:00 a.m. to 7:00 p.m.

Scheduled Appointments Monday - Friday 9:00 a.m. to 5:00 p.m. Saturday 9:00 a.m. to noon

Accommodations

For advance reservations or information (rooms or activities), call 559/252-4848. (www.yosemitepark.com) For availability on day of arrival, check at any front desk.

Recreation Conditions permitting

BADGER PASS SKI AREA

Downhill Ski Area, Rental Shop, Cross-Country Center, Ski School Lift Operation: 9:00 a.m. to 4:00 p.m. Call 209/372-1000 for conditions and

information. **YOSEMITE MOUNTAINEERING SCHOOL** AND GUIDE SERVICE

Yosemite Mountaineering School and Guide Service offers lessons and guided climbing at all levels, overnight backpacking, and guided day hikes to spectacular areas of Yosemite Valley. Reservations required.

Tours

Yosemite Lodge Tour Desk

8:30 a.m. to 4:00 p.m. Sunday - Thursday 8:30 a.m. to 8:00 p.m. Friday and Saturday 209/372-1240

VALLEY FLOOR TOUR

This 26-mile, 2-hour motor coach tour departs several times daily from Yosemite Lodge. Check for hours at any tour desk. Conditions permitting.

Wilderness Permits

All wilderness centers are closed for the season. Anyone going overnight into Yosemite's backcountry must have a wilderness permit. You can self-register at one of the following locations: Yosemite Valley Visitor Center, Big Oak Flat Information Station, Wawona Information Station at Hill's Studio, the Tuolumne Meadows Ski Hut, Badger Pass A-frame, or Hetch Hetchy Entrance

Yosemite Lodge Post Office

Monday - Thursday: 11:30 a.m. to 2:45 p.m. Friday: 11:30 a.m. to 4:30 p.m.

Wawona Post Office Monday - Friday: 9:00 a.m. to 5:00 p.m. Saturday: 9:00 a.m. to 1:00 p.m.

El Portal Post Office Monday - Friday: 8:30 a.m. to 12:30 p.m. and 1:30 a.m. to 5:00 p.m.

Auto Service, Towing, and **Repair (AAA)**

Village Garage

8:00 a.m. to 5:00 p.m. Closed for lunch. Towing 24 hours. Emergency gasoline & propane available. 209/372-8320

Service Organizations

Al-Anon Wednesday 7:00 p.m. YCS General Office Building (Executive Conference Room) Yosemite Village

Alcoholics Anonymous

Sunday 8:30 p.m. Tuesday, and Thursday 7:30 p.m. YCS General Office Building (Employee Training Center), Yosemite Village

Narcotics Anonymous Saturday 8:00 p.m. YCS General Office Building

(Employee Training Center), Yosemite Village Lions Club Meets first and third Thursdays of each month at noon, The Ahwahnee.

Call 209/372-4475 for information. **Rotary International** Meets Thursdays for lunch at noon in The Ahwahnee Mural Room. Visiting Rotarian families

and guests welcome. For meeting reservations or

information, call 209/372-8459. **Religious Services**

Yosemite Valley Chapel Worship Service, Children's Church

Rev. Raymond J. Duffy 209/372-4729

Mass in Yosemite Valley

Visitor Center West Auditorium

Pastor Steve Hughes 209/379-2428

Pastor Ron Skelton 209/379-2307

and Nursery Care Sunday 9:15 a.m. Worship Service Thursday 7:00 p.m. **ROMAN CATHOLIC**

Sunday 10:00 a.m.

(Christian Protestant)

Yosemite Chapel

El Portal Chapel

El Portal Chapel

Sunday 7:00 p.m.

CHURCH OF CHRIST

Worship Service

Sunday 9:00 a.m.

CROSSWAY CHURCH

Worship Service

YOSEMITE COMMUNITY CHURCH (Nondenominational Christian) Pastor Brent Moore 209/372-4831

Located on Ahwahnee Drive in Yosemite Valley, the clinic provides routine and emergency medical care for park employees, residents, and visitors. Experienced nursing staff, emergency physicians, nurse practitioner, and support staff on duty. Services include a limited pharmacy, lab, x-ray, physical therapy, and Mountain Crisis Services for victims of domestic violence. 209/372-4637

Paramedic/Ambulance Service

24 hours daily

Dental Services

Adjacent to Medical Clinic. For hours, call 209/372-4200. If no answer, call 209/372-4637.

E Services For Disabled

An accessibility brochure is available at park entrance stations and visitor centers.

Accessibility information is also available online at www.nps.gov/yose

Wheelchair rental available at Yosemite Medical Clinic, 209/372-4637, and the Yosemite Lodge bike rental stand, 209/372-1208.

Curry Village

8:30 a.m. to 5:00 p.m. Closed for lunch. Classes meet at 8:30 a.m. 209/372-8344

BICYCLE RENTAL

Bikes, strollers, baby-joggers, wheelchairs, and six-speed bikes with trailers. Hourly and daily rates. Bikes must be returned by 4:15 p.m.

Yosemite Lodge

10:00 a.m. to 4:30 p.m. Closed for lunch 1:30 - 2:00 p.m.

ICE SKATING RINK

Located at Curry Village, shuttle stop #21. 209/372-8341

Monday - Friday 3:30 p.m. - 6:00 p.m. 7:00 p.m. - 9:30 p.m.

Saturday, Sunday, and holidays 8:30 a.m. - 11:00 a.m. Noon - 2:30 p.m. 3:30 p.m. - 6:00 p.m. 7:00 p.m. - 9:30 p.m.

Station.

Tioga Road is closed for the winter.

Bears can remain active throughout the winter. Visitors heading into Yosemite's wilderness areas are highly encouraged to use bear resistant food canisters. They are required in some areas; check at visitor centers or online at www.nps.gov/yose/wilderness/bfoodstorage.htm

Bear Canister Rental

Available for \$5 per trip at the Yosemite Valley Visitor Center, Yosemite Village Sport Shop, Curry Village Mountain Shop, Crane Flat Store, Wawona Store, and the Hetch Hetchy Entrance Station. Canisters may be returned at any rental location in the park.

Worship Service

Pastor Russ Marsh 209/379-2255

First and third Saturday, 7:30 p.m. Second, fourth, and fifth Sunday, 10:30 a.m.

WAWONA CHRISTIAN FELLOWSHIP

EL PORTAL COMMUNITY CHURCH

Pastor David Adamcik 209/966-3039 Wawona Community Center

Worship Service Sunday 9:00 a.m.

Women's Bible Study Wednesday 1:00 p.m.



GENERAL YOSEMITE INFORMATION